Advance Digital Graphics

# **MODULAR** SOLUTIONS





Introduction 3D Design Service Reconfigurable <9m<sup>2</sup> Stands 9m<sup>2</sup> - 12m<sup>2</sup> Stands 15m<sup>2</sup> - 25m<sup>2</sup> Stands Reconfigurable 30m<sup>2</sup> + Stands Reconfigurable Materials p04 p06 p36 p10 p16 p26 p32 p34 p40 p40 p42

# Introduction

FOUR

RECE

E 🔽 WWW.4GR.CO.UK 🖩 🕅

OUR GOOD RECEPTION

Exhibitions are one of the best ways to showcase your company and its product range whilst reaching your target audience with face to face interaction.

Your stand will need to make an immediate impression and catch the attention of passers by whilst at the same time stand apart from your competitors.

Modular exhibition stands can be on the grandest scale or simple in their design – either way they can be impressive yet cost effective. The beauty of Modular stand designs is that they are flexible, re-configurable and most importantly re-usable, meaning you have total freedom to re-create your existing stand to use time and time again whilst maximising your ROI.

Build a wide range stand styles using a choice of Linear/Vector, Vector Lite, T3, Arena 4 Gantry, Panel and Pole, Formulate and portable display products.

# Wide Format Printing Services there to support you all the way:

From help with your artwork to printing and finishing, we offer a full printing service and aim to achieve the perfect balance between quality, service and price.

Whether you need a complete range of print services or help with specialist textile fabric printing, we can help deliver a speedy and competitive solution.

Choose from a wide range of printing media from banner vinyl and flag knit to specialist canvas fabric and back lit transparency



reconfigurable flexible reusable modular custom portable







We can even make wooden crates to protect your investment.

# **3D DESIGN SERVICE**

You can choose from a wide selection of stand designs throughout this brochure, or talk to our 3D Design team who will work with you to create a stand that will impress everyone who sees it.

# **QUOTES & CONCEPTS**

**Ne would lik**e

a new stand

Once we've received your design brief it will be assigned to one of our experienced design team, who will craft your solution to your exact requirements using the latest 3D design software.

We'll then aim to get your design and quote back to you as soon as we can. If you need it quicker please let us know and we'll try our best to fit in with your time scales. We want to ensure that you love the solution we provide, so if it's not quite right we'll change it.

# DESIGN BRIEF

From flash of inspiration to fully specified designs we can design, quote and build your display solution from anything you want to throw at us.

#### **120%** COMITMENT TO YOUR PROJECT

# **PRE-BUILD**

Now you've placed your order, we manufacture your stand right here in the UK. If the design requires, or you order graphics, we pre-build your solution in our dedicated pre-build area.

This way we can make sure everything works perfectly. We also offer you the opportunity to come and see your stand being pre-built. This allows you to meet our designers, ask questions and physically see your stand as you sign it off.

# **INSTALL &** DISMANTLE

Setting up exhibitions can be daunting enough without having to worry about the hassle of shipping your stand to the location, setting it up and dismantling it.



However to gain the best solutions tailored to your requirements we need as much information as you can supply. If you're still feeling a little bit lost, why not give us a call and speak to one of our friendly design team direct?

# WHAT WE DO

REATIVE 100%

**4** MONTHS DEVELOPMENT IN OFF THE SHELF STAND

DESIGNS



We understand that sometimes being different is crucial, we also know that a square peg doesn't fit into a round hole, which is why we offer a design service to all of our customers.

Our 3D team design standard and bespoke display solutions from an extensive parts library to fit your specification. From a one off literature holder to large exhibition stands our mission is to supply you with exactly what you need.

That's where we can help! Let us look after your exhibition stand from initial designs to packing up at the end of the show. The new install & dismantle service takes care of the logistical side of attending exhibitions.



ongoing

UPPORT

We thrive on feedback so your support doesn't stop once you've taken delivery of your solution. If you have any comments or questions please contact us.

60 tonnes

USED BY 3D DESIGN IN THE LAST 12 MONTHS

# **Reconfigurable** {to change the shape or formation of; stand solutions



 Purchase your Modular stand –
Select from custom designs or have a stand designed for you using standard components

INNOCED

the taste of nature

**2** Re-configure your stand using existing components or increase the size by adding new sections

**OCE** 


remodel; restructure}

Modular stands are flexible and re-usable. Purchase your stand just once and when you need to use it again simply re-configure the design selecting only the components required, or add to it to fit your new space and together with fresh graphics your stand will look completely different at a fraction of the cost!

the taste of nature

Update your graphics to create a brand new look from your existing stand


INTOCED,





## <9m² Stands









Cost effective and interesting way of creating an exhibition stand using Linking banner kits.

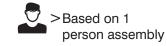
Create a large area for your message at a fraction of the cost using two Premium roller banners with a suspended graphic in between.

Complete the area using an Oyster case which converts into a large table top counter with storage and shelving within.

Frame construction	Graphic materials
2 x Barracuda 800mm, 1 x Banner Linking Kit, and 1 x Oyster Case	Polyester Hybrid Pop-up PVC



>Assembly time Less than 0.25 day





Hardware weight: 56kg approx


Hardware cases: 1 x 56kg Oyster moulded case











Formulate is a quick and easy stand system that looks spectacular with its sweeping lines and large visual graphic area.

The back walls are aluminium structures which are easy to assemble with fabric graphic socks that fit snugly around the frame.

Add Funky shapes that clip onto the back wall with specially designed clamps, add a smaller formulate table top version for further detail. With exciting imagery these stands can really give the wow factor for minimal investment.

All frames can hold optional low voltage lighting and all are supplied in a carry bag for transportation.

Frame construction	Graphic materials
1 x Horizontal curve back wall, 1 x Ladder funky shape and 1 x Table top	Fabric
Assembly time Less than 0.25 day	>Based on 1 person assembly
Hardware weight: 18	kg approx

3000mm

Hardware cases: 1 x 7kg, 1 x 6.5kg, 1 x 4.5kg

# <9m<sup>2</sup> Stands









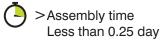
3250mm

Stealth is a modular, linkable banner system designed to create seamless graphic displays, providing a highly portable and easy-to-use backdrop for all types of applications.

Link four banners together with magnetic strips and joining panels, position at different angles to suit your space.

Graphic panel can be cut out to support tv monitor, attach lights overhead. Complete display with counter to welcome your guests.

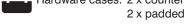
Frame construction	Graphic materials
4 x Stealth banners, 3 x flexible joining panels 1 x Linear (counter)	Pop-up PVC Foam board



>Based on 1 person assembly



Hardware weight: 76kg



Hardware cases: 2 x counter bags, 1x standard 1050x550x160 bag 2 x padded bags for lights, 2 x 7.2kg Stealth cases

2000mm

14









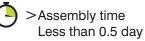
Pop-up displays are aptly named as they pop up and click into place using magnetic locking arms, graphics are attached using mag bars.

Displays can be as simple as you want or create large exhibition areas at a very cost effective price.

Connect three frames together with linking panels to create a flowing design complete with centre cut out and tv monitor.

For extra impact and height add a four quad Pop-up tower; for storage and shelving there is also a Pop-up counter available.

Frame construction	Graphic materials
3 x Pop-up frames and Pop-up tower	Pop-up PVC



>Based on 1 person assembly



Hardware weight: 53kg

Hardware cases: 1 x 15kg Elipse moulded case 2 x 15kg Zeus moulded case

Standard configurations from 9m<sup>2</sup> - 12m<sup>2</sup>

- Packed in bags or crates
- Self-assembly

>1 day 2 people

stands









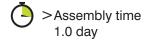
Single back wall, open on three sides. A basic stand design to suit the cost conscious pocket whilst offering a smart stand solution.

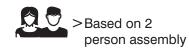
The plain yet spacious back wall allows for literature shelving, poser table, tv monitor and lighting.

As there is only a single back wall this allows plenty of floor space for a counter and chair to welcome guests

Frame construction	Graphic materials
Vector	Fabric
Linear	Pop-up PVC
Linear (counter)	Foam board panels
*The render above shows the Linear version	

\*The render above shows the Linear version







Hardware weight: 33kg approx

Hardware cases: 1 x 19kg, Counter bag 1 x 1.5kg, Graphic drum 1 x 2.82kg, Lighting bags 2 x 1.28kg





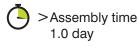


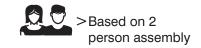


Open on two sides this stand has plenty of space for a bar table and stools, poser table plus a welcome counter.

The sharp design also allows for literature shelves on the edges of the stand and over panel lighting.

Frame construction	Graphic materials	
Vector	Fabric	
Linear	Pop-up PVC	
Linear (counter) Foam board panels		
*The render above shows the Linear version		







Hardware weight: 33kg approx

Hardware cases: 1 x 19kg, Counter bag 1 x 1.12kg, Graphic drum 1 x 2.82kg, Lighting bags 3 x 1.28kg







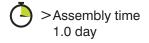


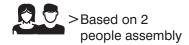
A U shaped stand design with three walls and open at the front, offering a little more privacy from neighbouring exhibitors.

The design still allows space for table and four chairs, a poser table and a welcome counter.

The straight walls offer plenty of area for tv monitors and literature racking plus plenty of overhead lighting.

Frame construction	Graphic materials
Vector	Fabric
Linear	Pop-up PVC
Linear (counter)	Foam board panels
*The render above shows the Linear version	







Hardware weight: 60kg approx

Hardware cases: 1 x 19kg, 1 x 6.28kg, Counter bag 1 x 1.12kg Graphic drum 1 x 2.82, Lighting bags 4 x 1.28kg

20



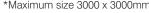


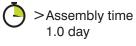


Simple yet interesting design. Free-standing cube with literature dispensers and tv mounts.

Use striking colour for the back walls to draw the customer in. Open on one side with fanstastic lighting system integrated into the ceiling of the stand plus room for table and chairs.

Frame construction	Graphic material
Vector	Fabric
*Maximum size 3000 x 3000mm	





>Based on 3 people assembly



Hardware weight: 180kg approx



3000mm



0

C

Hardware cases: 2 x 19kg, Bags 2 x 0.64kg, Lighting bags 2 x 1.28kg (No case included for acrylic panels)









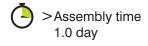
Simple design with one shaped back wall, allowing easy access onto your stand.

Straight and curved panels allow for interesting multi dimensional graphics, use lighting for the ultimate effect.

With plenty of space for accessorising and room for a welcome counter, this is a very cost effective design for when you have limited space.

#### Constructed from Linear vector with PVC graphics

Frame construction	Graphic materials
Linear	Pop-up PVC
Linear (counter)	Foam board panels





>Based on 2 person assembly




Hardware weight: 51kg approx

Hardware cases: 1 x 19kg, Counter Bag 1 x 1.12kg, Graphics drum 1 x 2.82kg, Lighting bags 2 x 1.28kg









Unusual and interesting stand design, open on two sides with centre meeting pod combining a storage cupboard and business seating area with room for four chairs and a table.

Complete with over panel lighting, literature holders and tv monitor.

#### Constructed from Linear vector with PVC graphics

Frame construction	Graphic materials
Vector	Fabric
Linear	Pop-up PVC
*The render above shows the Linear version	



>Assembly time




>Based on 2 people assembly



Hardware weight: 126kg approx

Hardware cases: 3 x 19kg, Bag 1 x 2kg, Bag 1 x 0.33kg, Graphic drums 2 x 2.82kg, Lighting bags 2 x 1.28kg





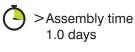




Eye-catching shaped display and counter which offers access from three sides.

Recessed alcoves providing space for acrylic shelves. Plenty of floor space allowing for large counter and literature stands

Frame construction	Graphic materials
Linear	Pop-up PVC
Linear (counter)	Foam board panels



>Based on 2 people assembly



Hardware weight: 119kg approx

Hardware cases: 3 x 19kg, Counter bag 1 x 1.12kg, Case 1 x 5.24, Graphic drums 2 x 2.82kg, Lighting bags 2 x 1.28kg

3000mm





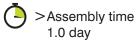




Clever design which is open on three sides with a straight back wall. Large counters positioned close to back of the stand with plenty of counter space for monitors.

Tall Vector graphic panels are attached behind each counter for extra branding or graphics options. Floor is left clear and open welcoming customers onto the stand.

Frame construction	Graphic materials
Vector	Fabric
Vector (counters)	Fabric







Hardware weight: 102kg approx

Hardware cases: 3 x 19kg, Lighting bags 3 x 1.28kg





Self-assembly or professional install

>2 days

>2 people

Charles Internet





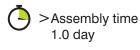




Attractive design open on two sides with tall end columns giving multi dimension to a simple design.

Plenty of room to add bar table and stools plus welcome counter and literature holders. Columns allow the mounting for TV monitors.

Frame construction	Graphic materials
Vector	Fabric
Linear	Pop-up PVC
Linear (counter)	Foam board
*The render above shows the Linear version	



>Based on 2 people assembly



Hardware weight: 117kg approx

Hardware cases: 3 x 19kg, Counter bag 1 x 1.12kg, Graphic drums 2 x 2.82kg, Lighting bags 4 x 1.28kg

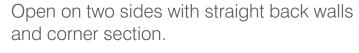
4000mm

28





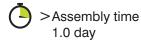




Design allows for integral shelving sheltered by two end panels offering a sense of privacy whilst on the stand. With plenty of room for a welcome counter and table and chairs, you can also accessorise with ambient lighting and tv monitors.

Frame construction	Graphic materials
Linear	Pop-up PVC
Linear (counter)	Foam board

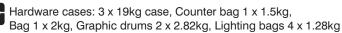
\*The render above shows the Linear version



>Based on 2 people assembly



Hardware weight: 134kg approx







Ultra modern stand with one main back wall with large feature panel in the centre to accommodate tv monitor which is flanked by two recessed shelving areas with hidden lighting.

Stand is open on three sides with two meeting areas at the front shielded from passers-by with two half height walls.



Frame constructionGraphic materialsVectorFabric



>Based on 2 people assembly



Hardware weight: 120kg approx


Hardware cases: 3 x 19kg, Lighting bags 2 x 1.28kg







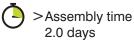


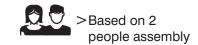


Interesting stand open on two sides with two tall arches that draw attention.

The design flow tempts your customers to walk through the archways, ideal for show casing artwork or information on the large back walls and pillar fronts. Room for table and chairs plus welcome counter, tv monitors and literature holders.

Frame construction	Graphic materials
Vector	Fabric
Linear (counter)	Foam board







Hardware weight: 104kg approx

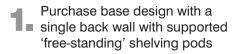
Hardware cases: 2 x 19kg, Counter bag 1 x 1.5kg, Lighting bags 4 x 1.28kg

# **Reconfigurable** {to change the shape or formation of; stand solutions

ULOE

JEOF

PULOE



PULOE

Add extra panel to create a two sided stand using one of the shelving pods as a corner unit



# Perfect stand for re-configuring to suit different space options.

Stand can be redesigned to offer single back wall or open on two sides. Feature towers can be positioned at front of display or incorporated into back wall for extra shelving.

If space is more limited, components can be reduced by taking one of the towers away and using remaining one as part of back wall.

Very attractive design with plenty of shelving and seating options. Room for a counter in all three layouts.

Frame construction	Graphic materials
Linear	Pop-up PVC
Linear (counter)	Foam board
Linear (towers)	Foam board

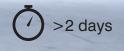
PULCE

Courage Ionfigure Courable bouncier blurring cerulean Courage ncurable



# ard configurations from 30m<sup>2</sup> plus

- Standard configurations from 30m<sup>2</sup> plus
- Packed in bags or crates
- Professional install





## 30m<sup>2</sup> plus Stands









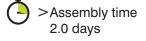
# An impressive stand with fantastic areas for product display.

Open on three sides with added dimension of a large iconic arch. With lighting and a large translucent acrylic panel giving you an open see through look to the arch.

The counter and arch give you a prominent area for product display.

TV mount and shelving on the right hand side of the stand provide an area ideal for seating (not supplied) or display of larger products.

Frame construction	Graphic materials
Vector	Fabric
Linear (front above counter)	Acrylic
Linear (counter)	Foam board



>Based on 3 people assembly



Hardware weight: 374kg approx


\*\*Crates Available

7500mm









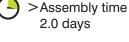
Impressive functional stand with large high level graphic areas for maximum impact.

Accessible on all sides this stand offers you plenty of storage for your literature and exhibition supplies.

TV mounts allow the ability to run promotional videos and presentations increasing customer attraction and time spent on your stand.

The counter gives you the perfect focal point to meet and greet your customers and encourage them to make their way into the spacious centre of the stand.

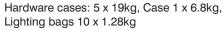
Frame construction	Graphic materials
Vector	Fabric
Cubes	Fabric
Counter	Foam board



Based on 4 people assembly



Hardware weight: 374kg approx



37









#### Large impressive stand for when you want to make an impact!

Open on two sides with added dimension using arches along the full length of the stand. Modern designed meeting area using acrylic and in fill panels which allows for a degree of privacy.

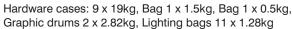
Large tower section with lighting for high-line branding. There is plenty of room for table and chairs plus arch panels allow for tv monitors. Further room at the front of the stand for display plinths.

Frame construction	Graphic materials
Vector	Fabric with acrylic
Multi Height Nest Plinths	Pop-up PVC





Hardware weight: 374kg approx



4500mm

7500mm








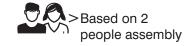
Large striking island stand with curved arches and lighted feature tunnel down the centre with walls either side for graphics or information.

Plenty of space on the outside for branding or presentation using the full length of the walls. Complete with tv monitors and literature holders for information.

Frame construction	Graphic materials
Linear	Pop-up PVC and Transparent PVC



>Assembly time 2.0 days





Hardware weight: 83kg approx

Hardware cases: 2 x 19kg, Graphics drums 2 x 2.82kg, Lighting bags 8 x 1.28kg



VHEVS VODK

VHEVS VODKA

Storage tower is positioned at the back of the stand and two of the graphic legs are used. Room for counter, tv monitor and literature holder. Branded hanging structure overhead.





**2** Re-configure centre tower into a back wall with three graphic legs coming off it allowing a tunnel effect. Position counter at the front of the stand to greet customers. Hanging structure overhead

> WHEVSK VODKA



Impressive designed island stand with large hanging structure above offering excellent branding and awareness opportunities.

High impact stand with some smart ways to reconfigure. Centre tower can be re-shaped into a back wall; use two, three or four of the graphic legs depending on space. All designs incorporate a welcome counter, literature holders and tv monitors.

For maximum exposure all three designs have a Formulate hanging structure making sure your stand is seen from all corners of the exhibition hall.

Using all components to create a stunning island design complete with large hanging structure over head.

Frame construction	Graphic materials
Vector (arms)	Fabric
Linear (tower)	PVC
Hanging Structure (formulate)	Fabric
Linear (counter)	Foam board



**VODKA** 

VHEVS

>Hardware weight: 136kg approx

Hardware cases:4 x 19kg, Graphics drums 2 x 2.82kg, Bag 1 x 1.5kg, Lighting bags 4 x 1.28kg





# t3 lite and flexi curve kits

lite and flexi

# 

# features at a glance:



#### t3 framework:

Creating eye-catching displays with smooth curves using the unique t3 flexi system.

All the stands are very simple to assemble using a straight forward Twist and Lock mechanism with no tools necessary.

Graphics fit smoothly and easily onto the frames using graphic hangers and magnetic edging.

### t3 is ideal for:



Exhibition stands

- Pop-up shops
- Display graphics
- POS displays
- Conferences
- 😙 Customer self build
- Schools and colleges

# UILD STAND SYSTEN

#### flexi curve structures:

## easy to build from standard kits:

Start your t3 structure with any of the panels illustrated below and just add on until your design is complete. It's as simple as that.







Strasbourg





Nantes



Toulouse

# some of the great t3 stands available:

Choose from a range of stand designs or working with our 3D Design team create a T3 stand that fits your requirements perfectly

#### t3 accessories:

t3 comes with a great range of optional accessories:

accessories include standard table tops, shelving systems, monitor and light brackets, counters and cupboard storage solutions

Find out more at www.modular-brochure.co.uk



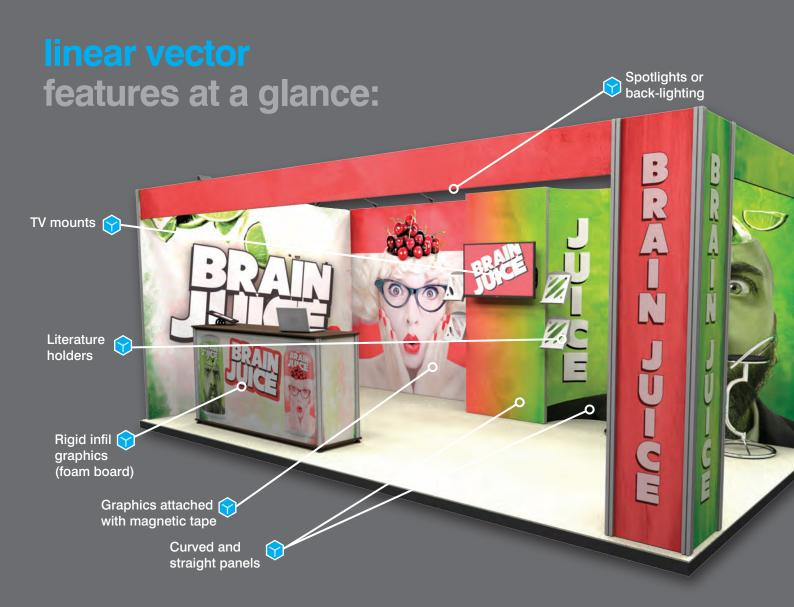
# linear & vector

A flexible and durable stand system, linear & vector is the perfect solution for your exhibition display.

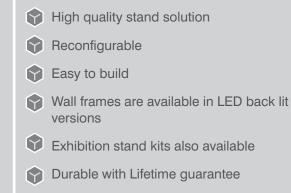
Each design can provide seamless graphics using either silicon edged textile fabric, rollable or rigid medias which allows your artwork to flow uninterrupted across your stand.

Complete the look with a choice of accessories including spot lights, LCD brackets, literature holders, tablet holders and tables.

# building bigge



#### linear & vector framework:



#### linear & vector graphics:

Support a choice of graphic fixings including rigid, rollable, spring clip and silicon edged textile fabric

Seamless single or double sided graphic  $\mathbf{\mathbf{Y}}$ walls available

LED back lit panels available for textile fabric graphics

# r has never been easier

#### linear vector fixings and accessories





Posts

50mm round

4-way

LN601

50mm 8-way

LN618



Acrylic Stacks LN601-LCA



Engraved Thermoformed top Custom Item



450mm Steel Dome Base LN102



Powerspot 1000 PS1000 (Vector light fitting)

50mm square

8-way

IN616



Fluorescent Acrylic Top Caps Available in red, green or blue and in three shapes



UV Printed table tops



Aluminium literature holder - LN112



Powerspot 1060 LED Floodlight - PS1060S

75mm 8-way

LN8W

8-way LN607





Poser Table LN319



Compass graphic fixing LN502



LCD Brackets 3 types available

#### Beams



Top Caps





Acrylic literature holder LN501



iPad holder 360° See page 89





\*Steel / mag tape is supplied as standard with kits, please specify alternative graphic fixing if required (spring clip fixings will incur an additional charge) Thermoformed available in black, walnut, white, birch and silver

75mm round

4-way

1 N602



Oval Base LN114-S



Slatwall Panel LN-SL-1000 x 750 Slatwall Leaflet Holder (A4) AH310 Slatwall Hook AH321



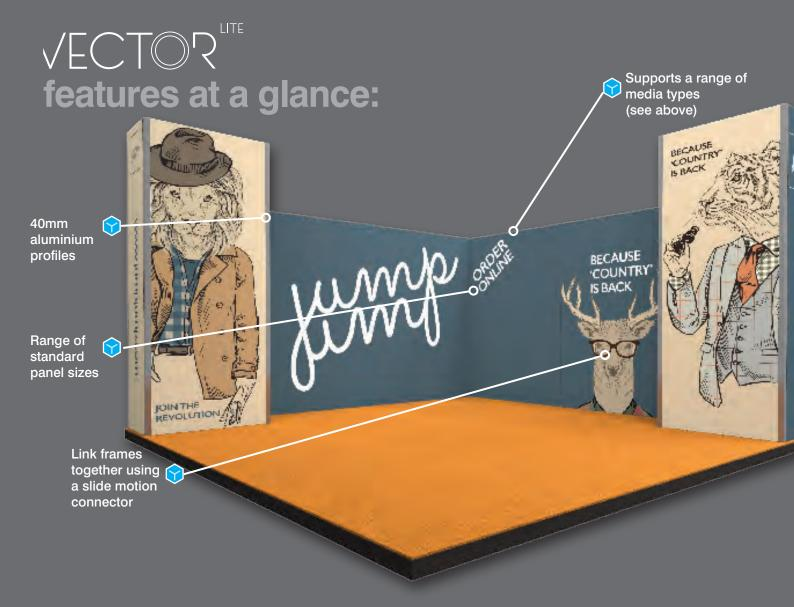


#### An economical 'hybrid' solution to support every type of graphic required within a small to medium exhibition stand design.

Made from anodised aluminium, Vector lite frame kits are available in standard sizes that can be used on their own or linked together.

This clever system supports rollable, foam, pvc and textile fabric graphics all in one unique extrusion!

# fast and light



### Vector Lite is ideal for:

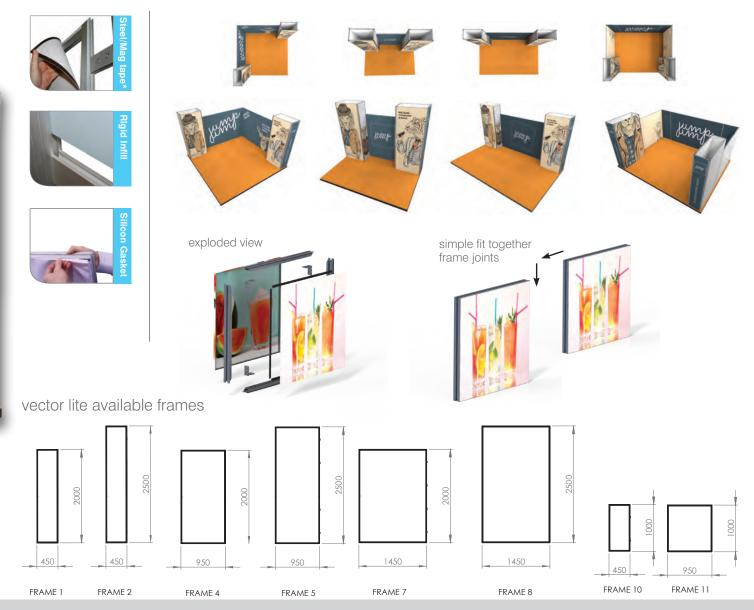


- Conferences
- Easy self build
- Schools and colleges
- Retail environments
- Fast modular solutions

### **Vector Lite graphics:**

- Seamless textile fabric
- 😙 Rollable media 0.5mm thickness
- 😚 Rigid media 2 or 3mm thickness

vector lite graphic fixings and frames



\*Steel / mag tape is supplied as standard with kits, please specify alternative graphic fixing if required (spring clip fixings will incur an additional charge) Thermoformed table tops available in black, white, birch, silver and walnut.

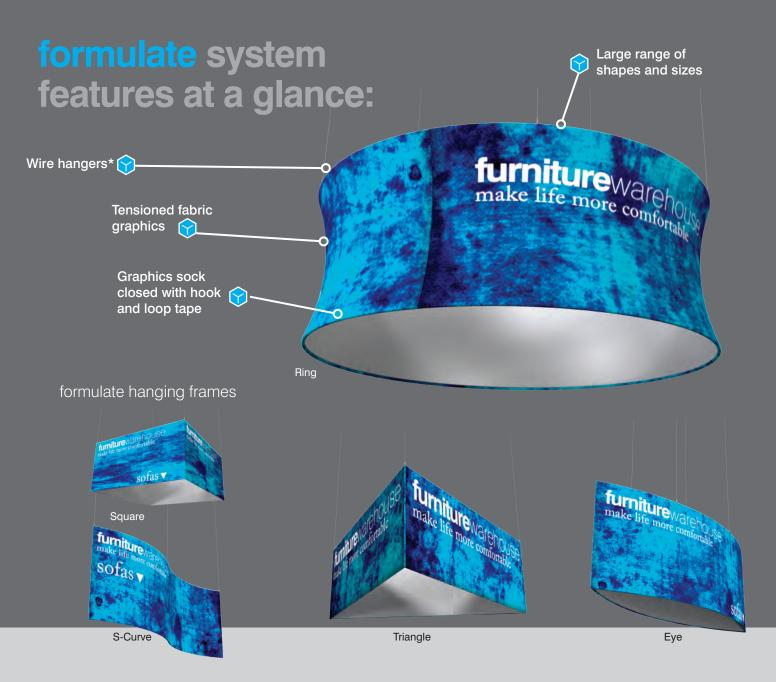
# MATERIAL4

### formulate

Formulate hanging structures are constructed from tough aluminium tubes with textile fabric graphic socks complete with steel eyelets that fit snugly around the frame using strong hook and loop fastening.

Formulate back walls and 'Funky Shapes' create dramatic back drops for your exhibition using simple tubes that lock into place, complete with graphic fabric socks secured by hook and loop

# formulate lightweight high



#### formulate is ideal for:

Exhibition displays

- Conferences
- Customer self build
- Schools and colleges
- Retail environments
- High visual impact

### formulate graphics:

Powerstretch, 215gsm fabric for indoor use giving a fully wrapped graphic with great tension due to the elastic qualities of the material

# impact structures

formulate back walls and funky shapes (sold separately)







# take a look at some of the great formulate structures available:

Choose from an ever expanding collection of backwalls including Horizontal Curve, Vertical Curve and Straight and plenty more. Add funky shapes to give a striking 3D effect to your stand.

funky shapes (sold separately)







Our latest cool freestanding shapes... ...more on the way



# MATERIAL5

bane & Pole

# panel & pole

Panel and Pole systems can be used to create a variety of stand designs using these well liked traditional structures.

With a choice of framed or frameless panels your options are endless and accessories can include lockable doors, curved panels, tabletops plus lots more and with these panels being durable and adaptable they are the perfect system for when you want to re-configure your design in the future.

# simple and e

# panel & pole system features at a glance:

Lightweight 😭

### panel & pole is ideal for:

- Portable display systems
- Schools and colleges
- Room dividers
- Exhibitions
  - Conferences

Reconfigurable

Cost effective

Modular 🔶



No tools required

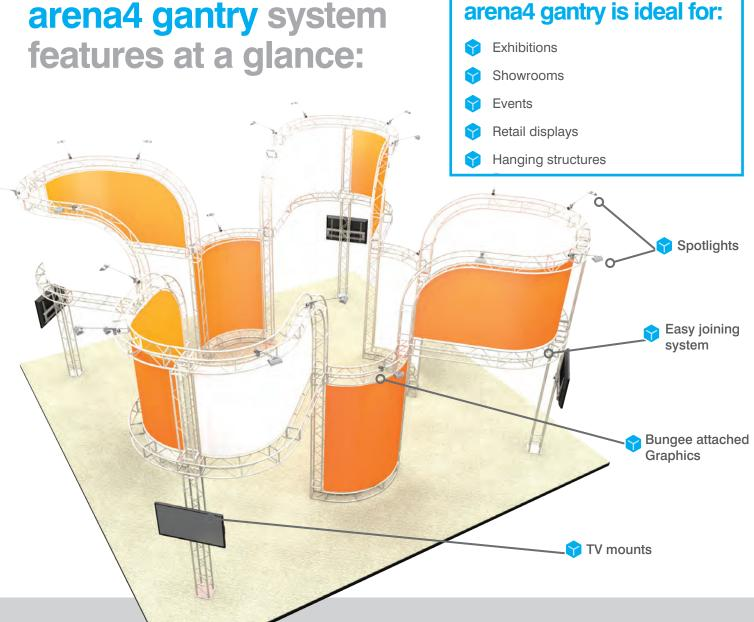
# arena4 gantry

# asv to use

# **MATERIAL6**

# arena4 gantry

#### arena4 gantry is ideal for:





Advance Digital Graphics Ltd Unit E, Riverside Industrial Estate Mill Lane, Maldon Essex CM9 4LD

01376 521007 team@advancedigitalgraphics.co.uk